BLM 6-7

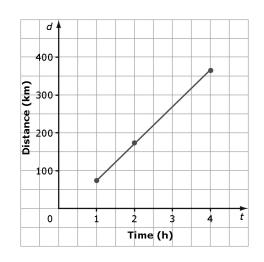
Section 6.2 Extra Practice

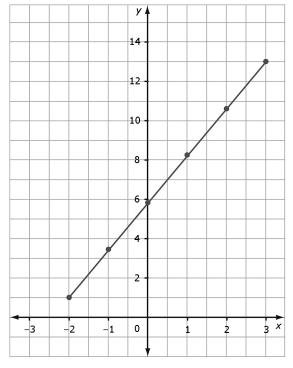
1. a) What is the approximate value

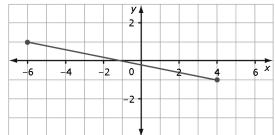
of *d* when *t* = 3? _____

Explain the method you used.

- **b)** What is the approximate value of *t* when *d* = 300? _____
- **2. a)** What is the approximate value of y when x = -1.5?
 - **b)** What is the approximate value of x when y = 10? _____







3. a) What is the approximate value

of y when x = 3.5? _____


b) What is the approximate value of x when y = 0.5?

BLM 6-7

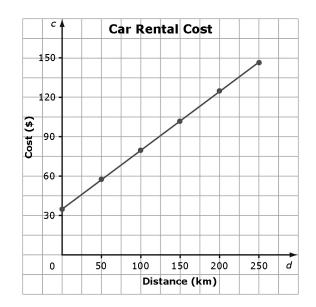
(continued)

4. a) In the deli section of a grocery store, Greek salad costs \$1.50 per 100 g. Plot the data on a graph.

Mass of Greek Salad, m (g)	100	200	300	400	500
Cost, <i>C</i> (\$)	1.50	3.00	4.50	6.00	7.50



- **b)** From the graph, determine the cost of 800 g of Greek salad.
- c) From the graph, determine how much salad you get for \$10.50.
- **5.** A car rental company charges a flat rate of \$35.00 plus \$0.45 per kilometre for renting a car. The graph shows the cost of renting a car based on the number of kilometres driven.
 - a) Is it reasonable to interpolate or extrapolate values on this graph? YES NO Explain.



- **b)** What is the rental cost after driving 300 km?
- c) Approximately how many kilometres can be driven for a rental cost of \$115? _____